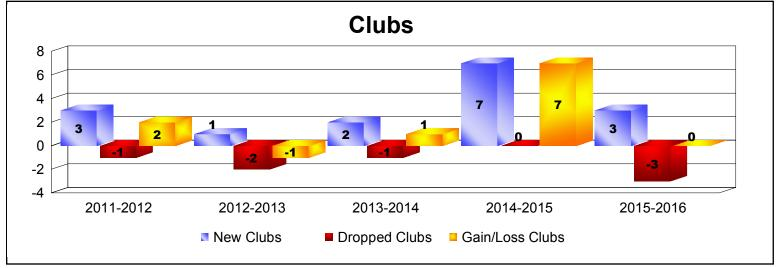
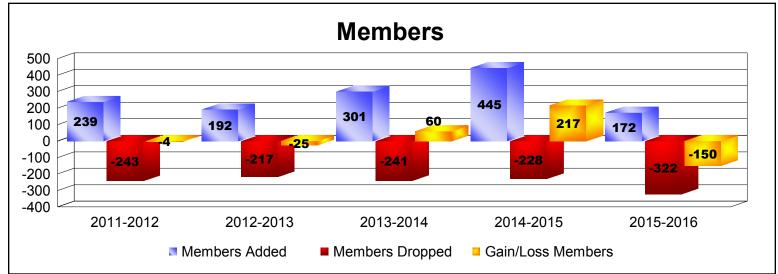
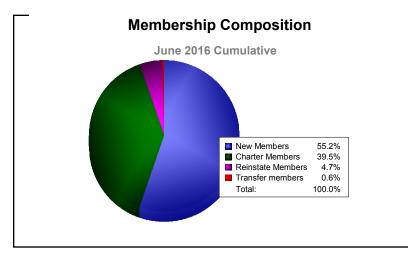
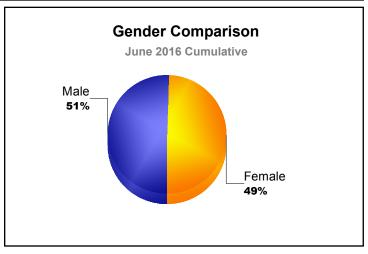
District H 3 As of June 2016 Cumulative

Year	New Clubs	Dropped Clubs	Gain/ Loss Clubs	New Members	Charter Members	Reinstate Members	Transfer Members	Total Member Added	Total Members Dropped	Gain/ Loss Members
2011-2012	3	-1	2	117	76	32	14	239	-243	-4
2012-2013	1	-2	-1	154	14	21	3	192	-217	-25
2013-2014	2	-1	1	222	46	26	7	301	-241	60
2014-2015	7	0	7	223	179	16	27	445	-228	217
2015-2016	3	-3	0	95	68	8	1	172	-322	-150
Average	3	-1	2	162	77	21	10	270	-250	20









MBR0065 Page 1 of 1 9/15/2016 10:42:01AM